Drainage and Wastewater Management Plans (DWMPs)

Workshop for the Test and Itchen DWMP

Thursday 20th May 2021



Agenda

- Welcome and Purpose of the workshop
- Presentation: Problem Characterisation
- Break Out Session 1: Understanding the risks and identifying our strategy

BREAK

- Presentation: Options Development and Appraisal
- Break Out Session 2: Identifying generic options
- Prioritising Wastewater Catchments
- Next steps



Welcome and Purpose

Chris Braham Head of Wastewater Asset Strategy and Planning





DWMP Process: Where are we now?



Our aim today is to:

- Understand the problem: risks, causes and drivers
- Start the Options Development and Appraisal process by selecting generic options
- Prioritise catchments for detailed planning



Purpose of the Workshop

- Determine the investment strategy for all wastewater catchments within the Test and Itchen river basin
- Start the options development and appraisal process by selecting generic options to progress to the detailed planning stage
- Prioritise wastewater catchments for the detailed planning stage; and
- Identify where we can work with partner organisations on the detailed (level 3) plans



Presentation: Problem Characterisation



Problem Characterisation

3 parts:

1. Causes and drivers of risks



Drivers of Risks





Drivers

A **Driver** is "a factor which causes a particular risk to happen or develop". For the DWMP, it is the category associated with the cause of the risk, as set out below.

Driver	Definition	Examples
Hydraulic	Risks dependent on the capacity of the sewer network to cope with current or future flows generated in the catchment	Rain water, surface water, highway run-off, and river flooding entering into combined or separate foul sewers. Infiltration from surface or groundwater.
Operational	Risks associated with our asset management and operational management activities	Asset failures such as sewer collapse, leaking sewers, pump breakdowns and power supply faults.
Customer	Risks dependent on the activities and behaviours of our customers.	Misconnections of surface water to foul sewers (or vice versa). Blockages caused by disposing of fats, oils and grease into sewer or flushing of baby wipes, nappies etc. Unconsented trade waste or chemicals being poured into drains.
Quality	Risks associated with the treatment capacity and flow and quality compliance of our wastewater treatment works	Unable to achieve permits specified by the Environment Agency, lack of adequate treatment capacity for the flow arriving at the treatment works.

Problem Characterisation	Do Nothing	
3 parts:	Maintain	
 Causes and drivers of risk 	Sustain	
 Identifying Catchment Strategy 	Enhance	
2. Identifying Catchinent Strategy	Prepare	
	Defer	
	Improve	
	Change	
9		WATER for LIFE

Southern Water

Problem Characterisation

3 parts:

- 1. Causes and drivers of risks
- 2. Identifying Catchment Strategy
- 3. Strategic Needs and Complexity Assessment





Purpose of Catchment Strategies

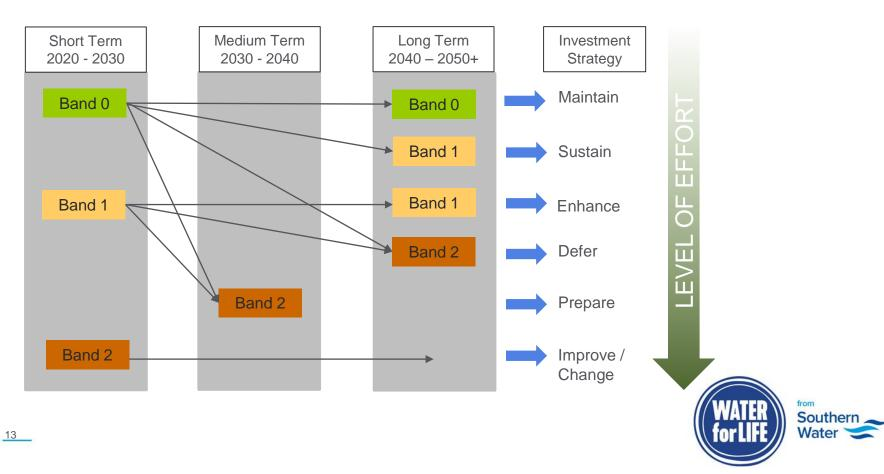
- Moves us to longer term thinking (25 year plan)
- Provides a clear statement of intent for our customers
- Align our whole business to get behind it and deliver
- Provides a focus for where investment is needed, and when
- Supports our investment planning

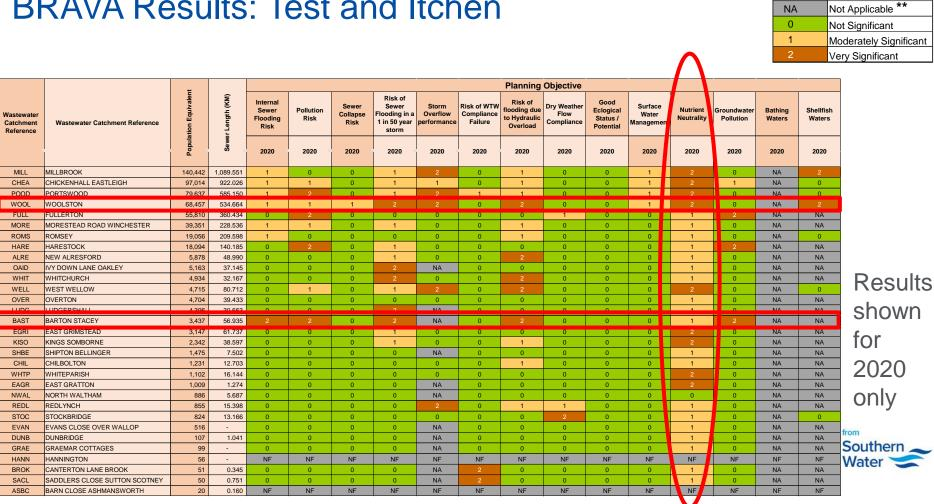


Catchment Investment Strategies

Do Nothing	 No investment. Baseline upon which to judge the cost effectiveness of doing 'something'
Maintain	 Current performance within acceptable limits and no major concerns for future. Continue to maintain. Replace assets like for like when needing replacement. Accept that climate change and growth may cause slight deterioration in levels of performance
Sustain	 Current performance acceptable, but risks will increase in the future. Continue to maintain, but as assets need replacing look to increase capacity to keep pace with climate change, development and asset condition to sustain the existing level of performance into the future
Enhance	 Current performance is unacceptable. The causes are mostly operational. Enhance current maintenance programmes (opex with some capital maintenance) to improve performance e.g. asset replacement/upgrades to improve reliability. No significant new assets or infrastructure required.
Prepare	 Current risks and performance are acceptable at the current time. Maintain existing system and performance levels, but actively invest now to <i>plan and prepare</i> for future risks and performance issues (e.g. where significant growth planned, or future tightening of permits). Invest in data collection, surveys, model build and feasibility studies (not design).
Defer	 Current performance acceptable at current time, but concerns about future risks in longer term. Risks expected to be easy to resolve. Continue to maintain, but defer decision and our consideration of options for capital investment for future rounds of the DWMP
Improve	 Current performance unacceptable. Need to reduce the current risks Actively look to invest capital funding in the short term to address current performance issues (and allow for future changes when implementing improvements)
Change	 Current or future risk are/will be unacceptable, and the causes mean that the current system is not sustainable Changes to the wastewater system needed i.e. new technology, discharge to alternative water body / transfer, additional treatment, re-use. Potential requirement for WINEP investment.

Determining our Investment Strategies





NF

Not Flagged

BRAVA Results: Test and Itchen

Suggested Catchment Strategies: Test and Itchen

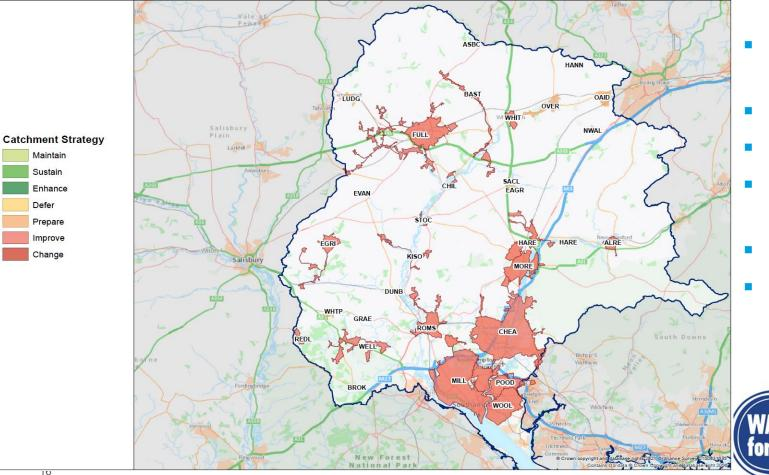
Catchment	Wastewater Catchment	Population	Investment
Ref 💂	-		Strategy 🖵
MILL	MILLBROOK	140,442	Improve
CHEA	CHICKENHALL EASTLEIGH	97,014	Improve
POOD	PORTSWOOD	79,637	Improve
WOOL	WOOLSTON	68,457	Improve
FULL	FULLERTON	55,810	Improve
MORE	MORESTEAD ROAD WINCHESTER	39,351	Improve
ROMS	ROMSEY	19,056	Improve
HARE	HARESTOCK	18,094	Improve
ALRE	NEW ALRESFORD	5,878	Improve
WHIT	WHITCHURCH	4,934	Improve
WELL	WEST WELLOW	4,715	Improve
BAST	BARTON STACEY	3,437	Improve
EGRI	EAST GRIMSTEAD	3,147	Improve
KISO	KINGS SOMBORNE	2,342	Improve
CHIL	CHILBOLTON	1,231	Improve
REDL	REDLYNCH	855	Improve
STOC	STOCKBRIDGE	824	Improve
BROK	CANTERTON LANE BROOK	51	Improve
SACL	SADDLERS CLOSE SUTTON SCOTNEY	50	Improve

Catchment	Wastewater Catchment	Population	Investment
Ref 🖵	•		Strategy 🖵
NWAL	NORTH WALTHAM	886	Maintain
HANN	HANNINGTON	56	Maintain
ASBC	BARN CLOSE ASHMANSWORTH	20	Maintain
OAID	IVY DOWN LANE OAKLEY	5,163	Prepare
OVER	OVERTON	4,704	Prepare
LUDG	LUDGERSHALL	4,396	Prepare
WHTP	WHITEPARISH	1,102	Prepare
EAGR	EAST GRATTON	1,009	Prepare
EVAN	EVANS CLOSE OVER WALLOP	516	Prepare
DUNB	DUNBRIDGE	107	Prepare
GRAE	GRAEMAR COTTAGES	99	Prepare





Suggested Catchment Strategies: Test and Itchen



31 sewer catchments

- 31 WTWs
- 301 WPS
- 4571km sewers
- 11% area
- 93% homes connected



Questions





Break Out Session 1



Instructions for Break-Out Session 1

For each wastewater catchment:

- 1. Review the BRAVA results and decide the appropriate catchment investment strategy; and
- 2. Review the causes of the risks and decide the appropriate drivers

Time allocated: 30 minutes



Plenary: Feedback from Break-Outs





Poll 1



Options Development and Appraisal (ODA)





DWMPs: Identifying and Developing Options

Generic Options

Screening Questions:

•Could this generic option be utilised to manage and/or reduce the risks identified in the BRAVA?

Unconstrained Options

Screening Questions:

- Is the option **technically feasible** given site, operational or option-specific circumstances?
- Is it **cost effective** (based on a simple high, medium, low cost assessment)?
- •Does the option achieve the required **outcome**?
- •Are there **environmental risks** that cannot be mitigated or benefits provided?
- •Would the option likely be supported by **customers**?
- •Risk and uncertainty does the option provide **resilience** against future uncertainties?

Constrained Options

Screening Questions:

- 1. Feasibility and risk:
- •Customer acceptability?
- •Political acceptability?
- •Timeline for implementation
- •Dependencies
- •'Third parties'
- Planning and regulatory constraints

2. Engineering and cost:Engineering complexityCost

3. Performance:

- Outcomes
- ·Flexibility to adapt
- •Resilience

4. Operational

- 5. Environmental
- High Level Screening (SEA, HRA, WFD, Biodiversity Net Gain, Natural Capital)

Feasible Options

Provide for each Feasible Option:

- •A description of the option
- •A description of how the option being described differs from baseline activities
- Scale of the benefits to be achieved against single or multiple planning objectives.
- •An assessment of customers' likely support for the option.
- •An estimate of the time needed to investigate and implement the option, including the earliest start date.
- An assessment of the risks and uncertainty associated with the option.
- •An assessment of the flexibility of the option to adapt to future uncertainty.
- •An explanation of whether the option depends on an existing scheme or a proposed option, or is mutually exclusive with another option.
- An assessment of factors or constraints specific to the option (e.g. planning risks).
- •A description of how the option will be utilised and impact on costs.
- •An assessment of the environmental impacts of the option
- •A Habitats Regulations Assessment if an option could affect any designated European site.
- •An assessment of the costs and benefits.

DWMPs: Generic Options

Type of Measures	Generic Option Categories	lcon	Examples of Generic Options			
	Control / Reduce surface water run-off	[]»	Natural Flood Management; rural land management and catchment management; SuDS including blue and green infrastructure; storm management			
Source (Demand)	Reduce groundwater levels		Reduce leakage from water supply pipes; pump away schemes to locally lower groundwater near sewer network			
Measures (to reduce likelihood)	Improve quality of wastewater	0	Domestic and business customer education; incentives and behaviour change (reduce Fats, Oils & Grease, wet wipes etc.); monitoring trade waste at source; on-site black water and/or greywater pre-treatment			
	Reduce the quantity / demand	(+)	Water efficient appliances; water efficient measures; blackwater and/or greywater re- use; treatment at source			
Pathway (Supply) Measures (to reduce likelihood)	Improve Sewer Network		Asset optimisation; additional network capacity; storage; separate flows; operational improvements; structural repairs; re-line sewer pipe and manholes; smart networks.			
	Improve Treatment Quality	(8-8)	Increase treatment capacity; rationalisation of treatment works (centralisation / de- centralisation); install tertiary plant; UV plant or disinfection facilities; innovation; improve Technical Achievable Limits; new WTWs			
	Wastewater Transfer to treatment elsewhere) h [Transfer flow to other network or treatment sites; transport sewage by tanker to other sites			
	Mitigate impacts on Air Quality	\bigcirc	Carbon offsetting; noise suppression /filtering; odour control and treatments			
Receptor Measures (to reduce consequen ces)	Improve Land and Soils	<u>9</u> 9	Sludge soil enhancement			
	Mitigate impacts on receiving waters	∦ Ω	River enhancement, aeration			
	Reduce impact on properties	ß	Property flood resilience; non-return valves; flood guards / doors; air brick covers			
Other	Study / Investigation	Q	Additional data required; hydraulic model development; WQ monitoring and modelling			



Break Out Session 2



Instructions for Break-Out Session

Task:

Based on your understanding of the risks, causes and the drivers from the first break-out session

..... now identify the **generic options** to progress in the detailed planning for the wastewater catchment

Time allocated: 30 minutes



Break-out Groups: Template to complete

Planning Objectives Driv		Driver	Type of Measures	Generic Option Categories	lcon	Take Forward?	Reasons	Examples of Generic Options
PO1	Pollution	Operational		Control / Reduce surface water run-off		N		Natural Flood Management; rural land management and catchment management; SuDS including blue and green infrastructure; storm management
PO3	Sewer Collapse Risk	Operational	Source (Demand)	Reduce groundwater levels		N		Reduce leakage from water supply pipes; pump away schemes to locally lower groundwater near sewer network
PO4	1 in 50 year	Hydraulic	Measures (to reduce likelihood)	Improve quality of wastewater	Ø	N		Domestic and business customer education; incentives and behaviour change (reduce Fats, Oils & Grease, wet wipes etc.); monitoring trade waste at source; on-site black water and/or greywater pre-treatment
BP09	Good Ecological status	Quality		Reduce the quantity / demand		N		Water efficient appliances; water efficient measures; blackwater and/or greywater re-use; treatment at source
BP10	Surface Water flooding	Hydraulic	Pathway (Supply) Measures (to reduce	Improve Sewer Network		N		Asset optimisation; additional network capacity; storage; separate flows; operational improvements; structural repairs; re-line sewer pipe and manholes; smart networks.
BP12	Groundwater Pollution	Operational		Measures	Improve Treatment Quality	<u>(ð-ð</u>)	N	
BP13	Bathing Waters	Customer		Wastewater Transfer to treatment elsewhere)))	N		Transfer flow to other network or treatment sites; transport sewage by tanker to other sites
				Mitigate impacts on Air Quality		N/A	Not included in first round of DWMPs	Carbon offsetting; noise suppression /filtering; odour control and treatments
			Receptor Measures (to reduce consequen ces)	Improve Land and Soils	<u>\$</u>	N/A	Not included in first round of DWMPs	Sludge soil enhancement
				Mitigate impacts on receiving waters	₿	N		River enhancement, aeration
				Reduce impact on properties		N		Property flood resilience; non-return valves; flood guards / doors; air brick covers
			Other	Study / Investigation	Q	N		Additional data required; hydraulic model development; WQ monitoring and modelling



Plenary: Feedback from Break-Outs





Poll 2



Prioritising Wastewater Catchments





Prioritising Wastewater Catchments

- How to prioritise the wastewater catchments on the Test and Itchen for next stage of the DWMP?
- Where do we start?
- Which catchments should we do first?
- Would you like to work with us on any of these catchments?



Prioritising Wastewater Catchments in Test and Itchen

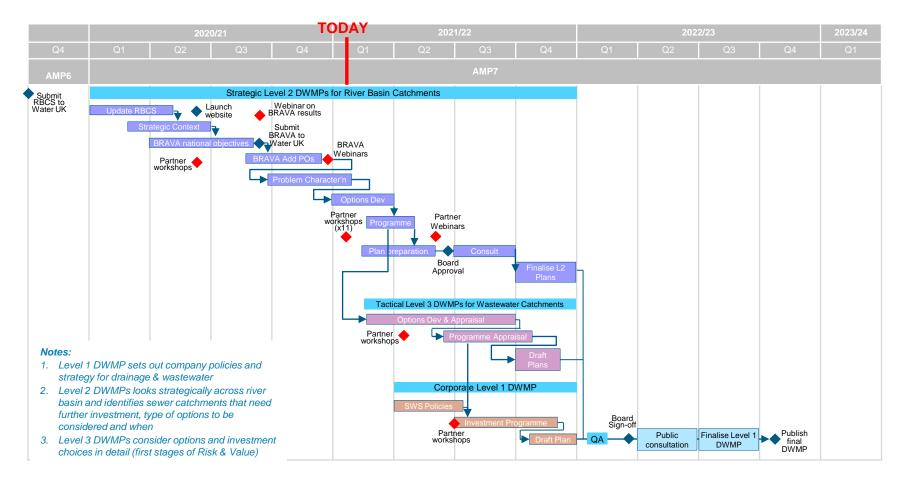
			BRAVA Results 2020 No. of POs in each band				
Catchment Ref	Wastewater Catchment	Population	0	1	2	Investment Strategy 🖵	PC Matrix
WOOL	WOOLSTON	68,457	4	4	5	Improve	Red
BAST	BARTON STACEY	3,437	5	1	5	Improve	Yellow
POOD	PORTSWOOD	79,637	5	5	3	Improve	Yellow
MILL	MILLBROOK	140,442	6	4	3	Improve	Yellow
WELL	WEST WELLOW	4,715	8	2	3	Improve	Yellow
FULL	FULLERTON	55,810	8	2	2	Improve	Green
HARE	HARESTOCK	18,094	8	2	2	Improve	Green
WHIT	WHITCHURCH	4,934	9	1	2	Improve	Green
CHEA	CHICKENHALL EASTLEIGH	97,014	5	7	1	Improve	Green
REDL	REDLYNCH	855	8	3	1	Improve	Green
ALRE	NEW ALRESFORD	5,878	9	2	1	Improve	Green
KISO	KINGS SOMBORNE	2,342	9	2	1	Improve	Green
EGRI	EAST GRIMSTEAD	3,147	10	1	1	Improve	Green
STOC	STOCKBRIDGE	824	11	1	1	Improve	Green
BROK	CANTERTON LANE BROOK	51	9	1	1	Improve	Green
SACL	SADDLERS CLOSE SUTTON SCOTNEY	50	9	1	1	Improve	Green
OAID	IVY DOWN LANE OAKLEY	5,163	9	1	1	Prepare	Green
LUDG	LUDGERSHALL	4,396	9	1	1	Prepare	Green
WHTP	WHITEPARISH	1,102	11	0	1	Prepare	Green
EAGR	EAST GRATTON	1,009	10	0	1	Prepare	Green
MORE	MORESTEAD ROAD WINCHESTER	39,351	7	5	0	Improve	Green
ROMS	ROMSEY	19,056	10	3	0	Improve	Green
CHIL	CHILBOLTON	1,231	10	2	0	Improve	Green
OVER	OVERTON	4,704	11	1	0	Prepare	Green
EVAN	EVANS CLOSE OVER WALLOP	516	10	1	0	Prepare	Green
DUNB	DUNBRIDGE	107	10	1	0	Prepare	Green
GRAE	GRAEMAR COTTAGES	99	10	1	0	Prepare	Green
NWAL	NORTH WALTHAM	886	11	0	0	Maintain	Green
HANN	HANNINGTON	56	0	0	0	Maintain	Green
ASBC	BARN CLOSE ASHMANSWORTH	20	0	0	0	Maintain	Green



Next Steps



DWMP High-Level Delivery Programme



Questions





Summary



Summary of Workshop

What have we done today?

- Looked at causes and drivers of the risks
- Identified the catchment investment strategy for a wastewater catchment
- Determined the generic options to take forward and which to reject
- Prioritised the wastewater catchments in the Test and Itchen river basin
- Started thinking about where we may be able to work together on plans for individual wastewater catchments



Poll 3





Thank you for participating today

Website: www.southernwater.co.uk/dwmp

Contact us: DWMP@southernwater.co.uk

Southern Water